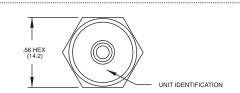


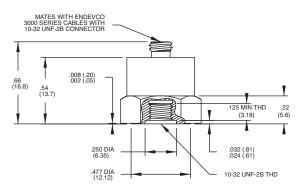
Endevco®

Piezoelectric accelerometer

Model 2224C







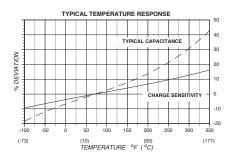
NOTE: IF ALTERNATE STUD IS USED, THE LENGTH OF STUD FROM MOUNTING SURFACE MUST BE .140/.135 (3.56/3.43)

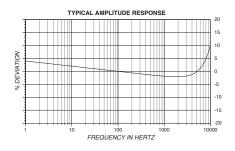
STANDARD TOLERANCE INCHES (MILLIMETERS) .XX = +/- .02 (.X = +/- .5) .XXX = +/- .010 (.XX = +/- .25)

Endevco model 2224C is a general purpose piezoelectric accelerometer designed for vibration measurement on small structures. The unit features a top connector for mounting convenience in limited space. The accelerometer is a self generating device that requires no external power source for operation.

Model 2224C features Endevco's Piezite® type P-8 crystal element operating in annular shear mode. This sensor exhibits low base strain sensitivity, high resonance frequency, and excellent output stability over time. Signal ground is connected to the outer case of the unit and, when used with an isolated mounting stud, the accelerometer case is electrically isolated from ground. A low-noise coaxial cable is supplied for error-free operation.

Endevco signal conditioner models 133, 2775A or Oasis 2000 computer-controlled system are recommended for use with this high impedance accelerometer.





Key features

- Low cost
- Rugged
- Small size
- Top connector
- General purpose vibration measurement

ENDEVCO www.endevco.com Tel: +1 (866) ENDEVCO [+1 (866) 363-3826]



Endevco®

Piezoelectric accelerometer

Model 2224C

Specifications

The following performance specifications conform to ISA-RP-37.2 (1964) and are typical values, referenced at +75°F (+24°C) and 100 Hz, unless otherwise noted. Calibration data, traceable to National Institute of Standards and Technology (NIST), is supplied.

Signal ground common to transducer case

Dynamic characteristics	Units	2224C	
Charge sensitivity			
Typical	pC/g	12.0	
Minimum Frequency	pC/g	8.5	
response Resonance		See typical amplitude response	
frequency Amplitude	kHz	32	
response [1]			
±5 %	Hz	1 to 6000	
±1 dB	Hz	.1 to 10 000	
Temperature response		See typical curve	
Transverse sensitivity Amplitude	%	≤3	
linearity [2]	%	1	
Per 250 g, 0 to 1000 g			
Electrical characteristics			
Output polarity		Acceleration into the base produces positive output	
Resistance	GΩ	≥ 10	
Capacitance	pF	800	

Environmental characteristics

-67°F to +350°F (-55°C to +177°C) Temperature range Humidity Epoxy sealed, non-hermetic Sinusoidal vibration limit Shock 1000 g pk limit 2000 g pk equiv. g pk/µ strain Base strain sensitivity Thermal 0.002 equiv. g pk/°F (/°C) 0.001 (0.002) transient sensitivity

equiv. g rms/gauss

Physical characteristics

Electromagnetic sensitivity

Dimensions

Weight

gm (oz)

Case material

Connector

See outline drawing
16 (0.56)
303 stainless steel
Coaxial, 10-32 thread, mates wi

Connector Coaxial, 10-32 thread, mates with Endevco 3000 series cable Mounting torque lbf-in (Nm) 18 (2)

ounting torque (b)-III (NIII) 10 (2

Calibration Supplied:

Grounding

Charge sensitivity Capacitance pC/g
Maximum transverse sensitivity pF
Charge frequency response %

% 20 to 6 kHz dB $\,$ 6 kHz to 40 kHz

0.0001



Endevco®

Piezoelectric accelerometer

Model 2224C

Accessories

Product	Description	2224C	2224C-R
3090C-120 (10 ft)	Cable assembly	Included	Optional
2981-12	Mounting stud, 10-32, Hex I.D.	Included	Included
EHM464	Wrench, Hex key	Included	Optional
2981-3	Mounting stud, 10-32 to 10-32	Optional	Optional

Notes

- 1. Low-end response of the transducer is a function of its associated electronics.
- 2. Short duration shock pulses, such as those generated by metal-to-metal impacts, may excite transducer resonance and cause linearity errors. Send for TP290 for more details.
- 3. Maintain high levels of precision and accuracy using Endevco's factory calibration services. Call Endevco's inside sales force at 866-ENDEVCO for recommended intervals, pricing and turn-around time for these services as well as for quotations on our standard products.

Contact

ENDEVCO

www.endevco.com Tel: +1 (866) ENDEVCO [+1 (866) 363-3826]